



Nu Metro Loyalty - 1Lifestyle Rewards, Redemption Process

How do the codes appear?

The codes consist of 12 characters, comprising numbers only (948 204 583 498).

Where can this be redeemed?

At site on POS (with a cashier) or SST (Self-Service Terminals)

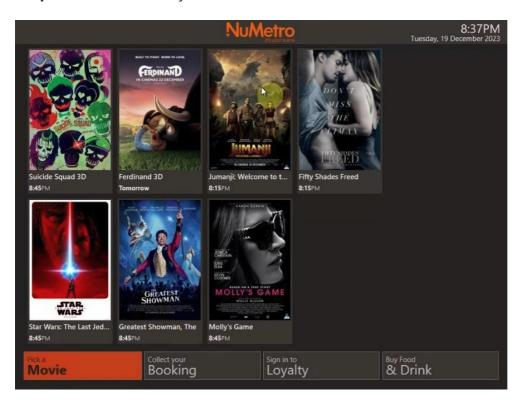
How to redeem the codes?

POS (where a cashier is present)

- 1. Tell the cashier which film you would like to watch and on which day & time.
- 2. Provide the code to the cashier to apply.

SST (Self-Service Terminals)

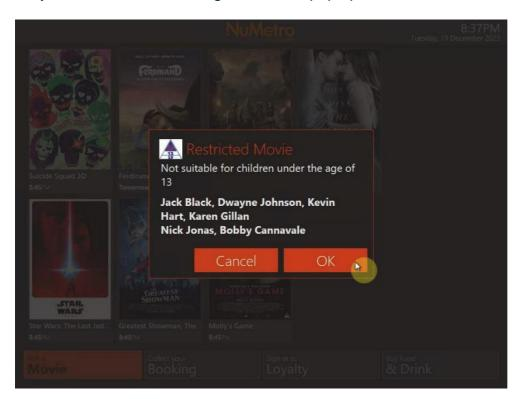
Step 1: Select the film you'd like to watch.



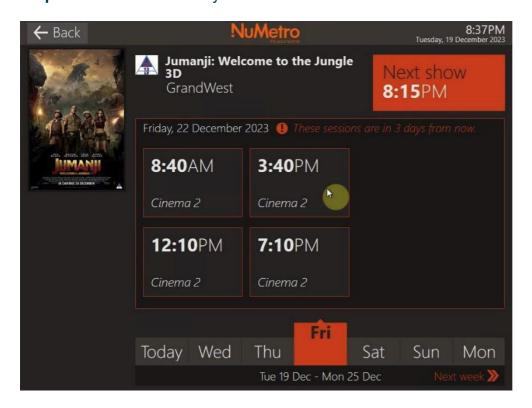




Step 2: Select "OK" at the age restriction pop up.




Step 3: Select the session you'd like to watch.



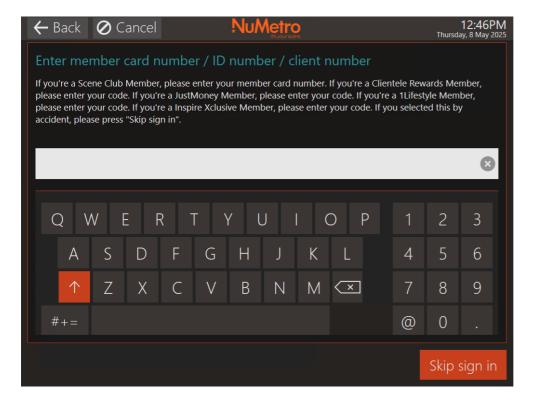




Step 4: Select "Yes".



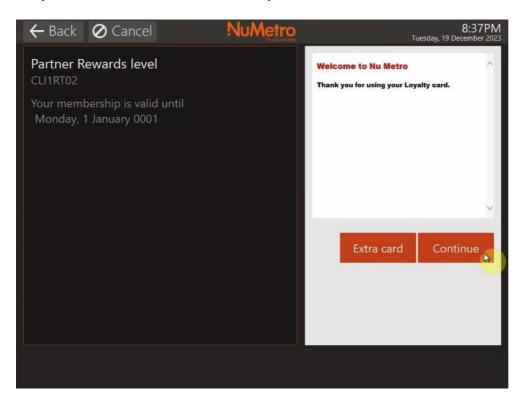
Step 5: Enter your 1Lifestyle code and select "OK".



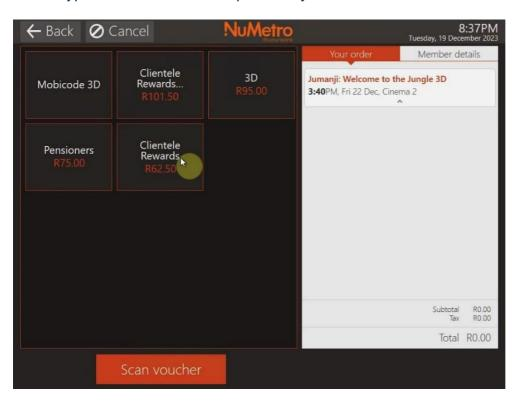




Step 6: Your code is validated and you can click "Continue".



Step 7: Select the discount with or without the combo. The discount that appears will depend on the type of member entered previously.



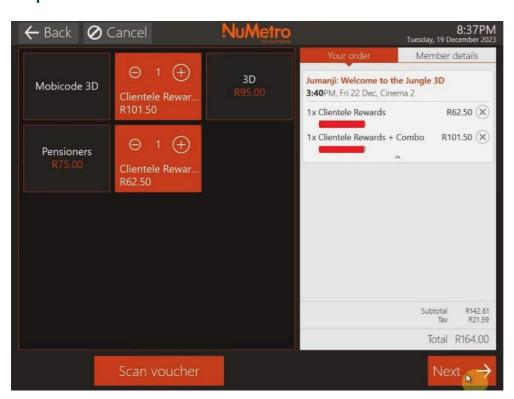




Step 8: Select the number of tickets you would like.



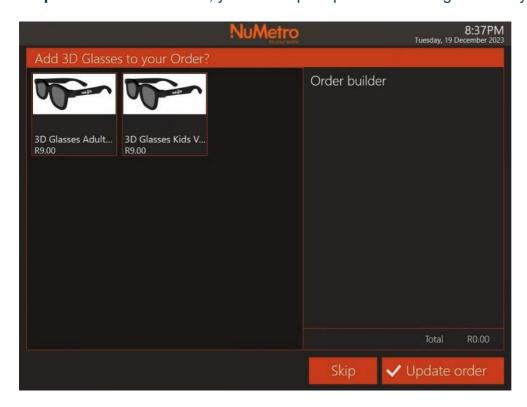
Step 9: Select "Next".



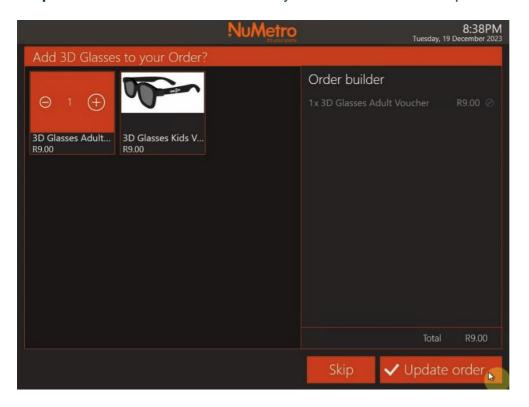




Step 10: If the film is in 3D, you will be prompted to add 3D glasses to your order.



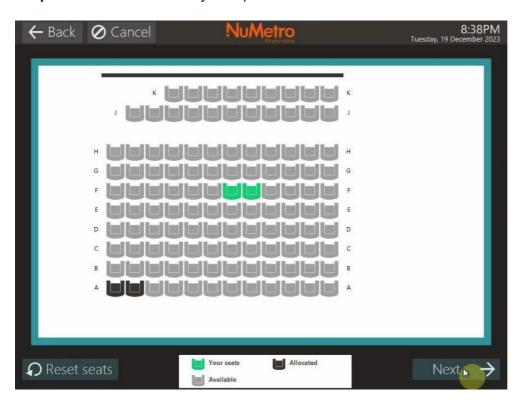
Step 11: You can add 3D Glasses to your order and select "Update order".



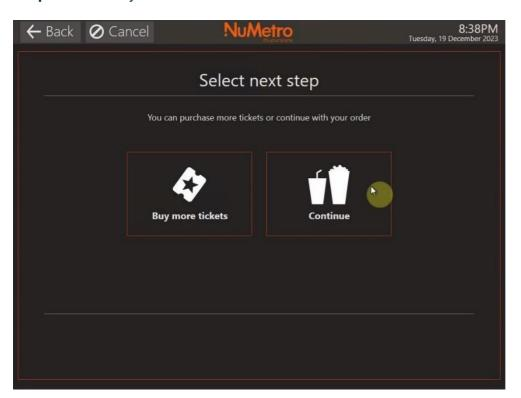




Step 12: Select the seats you'd prefer and selects "Next".



Step 13: Select your seats and select "Next".



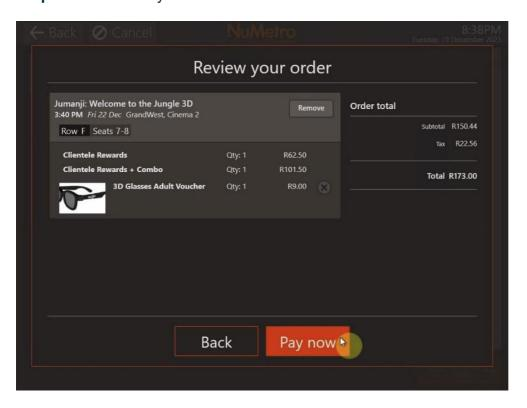




Step 14: Add snacks and drinks to your order and select "Checkout".



Step 15: Select "Pay now".







Step 16: Make your payment on the pin pad and the tickets will print.

